





CATALOGUE

Power Connector





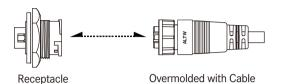




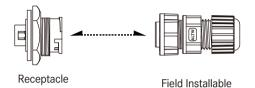


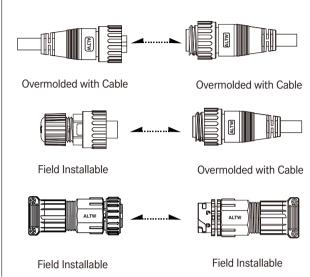
Range Overview

△ Receptacle to Overmolded with Cable

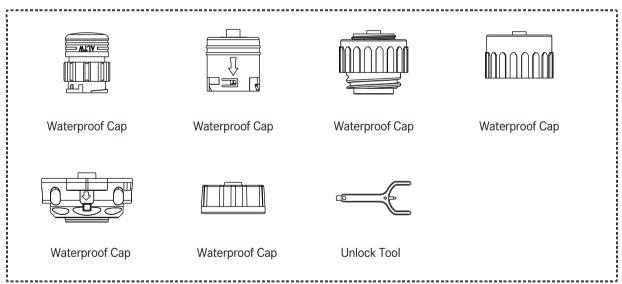


△ Receptacle to Field Installable





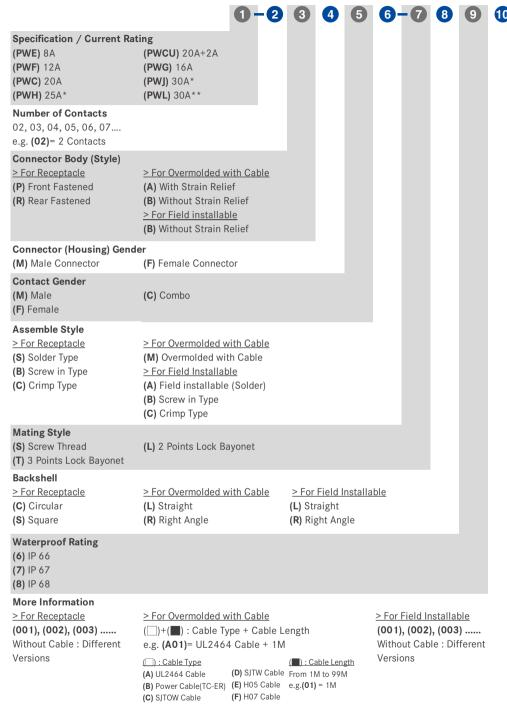
□ Accessories



Specification

Identifications	Power Connector
Description	Receptacle Overmolded with Cable Field Installable
Current Rating / Data	8A, 12A, 16A, 20A, 25A, 30A, 20A+2A
Material	Contacts: Copper Alloy, Gold Plated Connector Body (Housing) : Nylon+GF, UL Recognized, PPE
Waterproof Rating	IP66~68
Temperature Range	Receptacle: -40°C ~ 105°C Overmolded with Cable: -20°C ~ 80°C Field Installable: -40°C ~ 105°C
Contact Resistance	$\leq 5 \text{m}\Omega$
Insulation Resistance	$\geq 100~\text{M}\Omega$ at DC 500V
Durability	500 cycles
Dielectric Withstand Voltage	≥ AC1000V / 1 minute
More to know	Standard Cable Length: 01~99M

Ordering Information



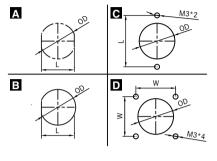
^{*} Recommended For Inverter Application

^{**} Recommended For LED Application

Physical Dimension

△ Receptacle Cut-Out

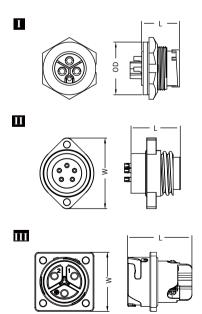
Panel Cut-Out



Connector(Housing) Gender Current Ranting*		L/W	OD	L/W	OD
Connector Gender	Type	Ma	ale	Female	
8A (PWE)	С	31.1	21.55	31.1	21.55
12A (PWF)	С	31.1	21.55	31.1	21.55
16A (PWG)	С	31.1	21.60	31.1	21.60
20A (PWC)	В	19.4	20.80	-	-
054 (8)4(1)	В	30.2	32.00	-	-
25A (PWH)	Α	23.2	25.20	-	-
20A+2A (PWCU)	В	19.4	20.80	-	-
30A (PWL)	D	23.0	23.00	-	-
30A (PWJ)	А	23.2	25.20	-	-

Unit: mm

Connector Dimension

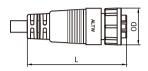


Connector(Housing) Gender				/ \M	Recommend Panel	
Current Ranting*	Туре	_	•	OD / W		Thickness
Connector Gender		Female	Male	Female	Male	Female & Male
8A (PWE)	II	27.50	26.50	38.00	38.00	-
12A (PWF)	II	27.50	26.50	38.00	38.00	-
16A (PWG)	II	32.40	31.00	38.00	38.00	-
20A (PWC)	I	-	18.00	-	25.00	4.5 mm Max.
054 (5)4(1)	т	-	55.00	-	40.00	5.0 mm Max
25A (PWH)	I	-	47.00	-	35.00	0.5~8 mm
20A+2A (PWCU)	I	-	18.00	-	25.00	4.5 mm Max.
30A (PWL)	III	-	34.60	-	31.80	-
30A (PWJ)	I	-	47.00	-	35.00	0.5~8 mm

Unit: mm

^{*}Current rating represents a maximum value for a largest wire size recommended for use.

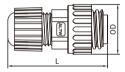
□ Overmolded with Cable



Connector(Housing) Gender	L	-	OD	
Current Ranting*	Female	Male	Female	Male
8A (PWE)	70.3	72.0	30.2	30.2
12A (PWF)	70.3	72.0	30.2	30.2
20A (PWC)	60.0	65.5	22.2 (L)** 23.0 (T)**	18.0
25A (PWH)	91.55	100.4	40.0	31.75
20A+2A (PWCU)	60.0	65.5	22.2	18.0

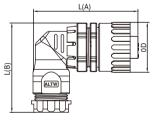
** (L) 2 Points Lock Bayonet | (T) 3 Points Lock Bayonet

□ Field Installable



(See 3rd top-right hand chart)

Connector(Housing)		-	OD		
Gender Current Ranting*	Female	Male	Female	Male	
8A (PWE)	60.7	60.4	30.2	30.2	
12A (PWF)	60.7	60.4	30.2	30.2	
16A (PWG)	67.0	67.0	30.2	30.2	
20A (PWC)	48.15	-	22.2	-	
20A+2A (PWCU)	88.4	91.0	33.0	26.9	
20A+2A (PWCO)	48.15	-	22.2	-	
25A (PWH)	87.4	84.1	38.0	38.0	
30A (PWL)	92.14	-	35.2	-	
30A (PWJ)	87.4	84.1	38.0	38.0	



(See bottom right hand chart)

Connector(Housing) Gender	L [A]	L [A] L [B]	
Current Ranting*	Female / Male	Female / Male	Female / Male
16A (PWG)	62.0	54.0	30.2

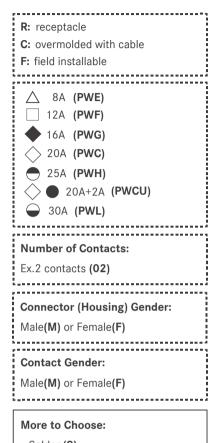
Unit: mm

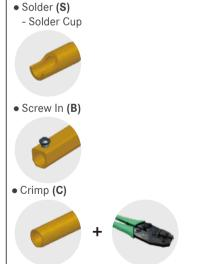
^{*}Current rating represents a maximum value for a largest wire size recommended for use. [Note] Design and specification are subject to change without notice.

Contact Configuration

	8A (PWE)				16A (PWG)		20A (PWC)	
45	MM or FF	MF or FM	MM or FF	MF or FM	MM or FF	MF or FM	MM or FF	MF or FM
2Contacts (02)			R C F					
3Contacts (03)							((
			R C F				R C	RC
4Contacts (04)			R C F		• • • • • • • • • • • • • • • • • • •			
5Contacts (05)	A A A A A A A A A A A A A A A A A A A							
6Contacts (06)	$ \begin{pmatrix} \Delta & \Delta \\ \Delta & \Delta \end{pmatrix} $ R C F							
7Contacts (07)	$ \begin{pmatrix} \Delta & \Delta \\ \Delta & \Delta & \Delta \\ \Delta & \Delta \end{pmatrix} $ R C F							
12Contacts (12)								

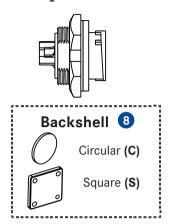
25A (PWH)			.+2A /CU)	30A (PWL)/(PWJ)		
MM or FF	MF or FM	MM or FF	MF or FM	MM or FF	MF or FM	
R C				R F	R F	
I K O		RICIF	RICIF		<u> </u>	
() () () () () () () () () ()	(R C F	R C F			
		(\$\cdot\)				

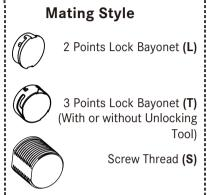


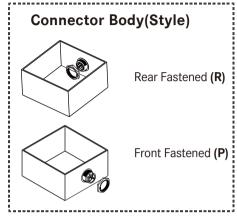


Product Features

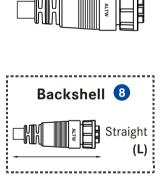
∠ Receptacle

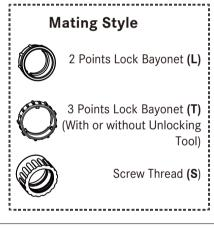


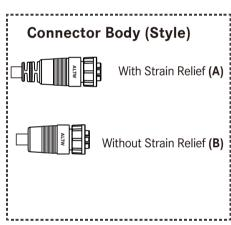




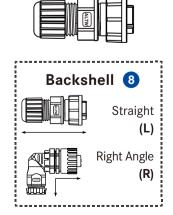
□ Overmolded with Cable

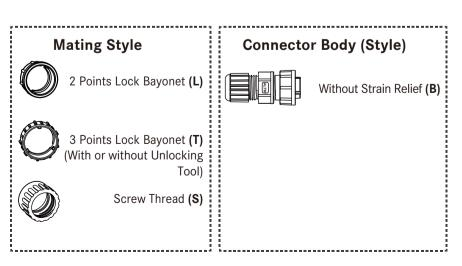






∠ Field Installable





Find Our Standard Products

☑ In-Line

Male Connec Male Contact Screw Threac	s	Overmolded with Cable —>	Overmolded with Cable	Field Installable
Current Rating (Code)	Contacts 2	Male Connector (M) Male Contacts (M)	Female Connector (F) Female Contacts (F)	Female Connector (F) Female Contacts (F)
8A (PWE)	05,06,07	PWE- 2 AMMM-SL7A <u>XX</u> *	PWE- 2 AFFM-SL7A <u>XX</u> *	PWE- 2 BFFA-SL7001
12A (PWF)	02,03,04	PWF- 2 AMMM-SL7A <u>XX</u> *	PWF- 2 AFFM-SL7A <u>XX</u> *	PWF- 2 BFFA-SL7001
25A (PWH)	03	PWH-03AMMM-SL7A <u>XX</u> *	PWH-03AFFM-SL7A <u>XX</u> *	-

^{*} \underline{XX} : Choose the cable length from 01~99m

• Female Connector (Housing) • Female Contacts • Screw Thread		Overmolded with Cable	Overmolded with Cable	Field Installable
Current Rating (Code)	Contacts 2	Female Connector (F) Female Contacts (F)	Male Connector (M) Male Contacts (M)	Male Connector (M) Male Contacts (M)
8A (PWE)	05,06,07	PWE- 2 AFFM-SL7AXX*	PWE- 2 AMMM-SL7AXX*	PWE- 2 BMMA-SL7001
12A (PWF)	02,03,04	PWF- 2 AFFM-SL7A <u>XX</u> *	PWF- 2 AMMM-SL7AXX*	PWF- 2 BMMA-SL7001
25A (PWH)	03	PWH-03AFFM-SL7A <u>XX</u> *	PWH-03AMMM-SL7A <u>XX</u> *	-
			•	* XX: Choose the cable length from 01~99m

Female Connector (Housing) Female Contacts Screw Thread		Field Installable	Overmolded with Cable	Field Installable Solution (R) 6 Choose straight (L) or right angle (R)
Current Rating (Code)	Contacts 2	Female Connector (F) Female Contacts (F)	Male Connector (M) Male Contacts (M)	Male Connector (M) Male Contacts (M)
8A (PWE)	05~07	PWE-2 BFFA-SL7001	-	PWE-2BMMA-SL7001
12A (PWF)	02~04	PWF- 2 BFFA-SL7001	-	PWF-2BMMA-SL7001
16A (PWG)	04	PWG-04BFFB-S 8 7 <u>XXX</u> *	-	PWG-04BMMB-S 8 7 <u>XXX</u> *

[Note] Design and specification are subject to change without notice.

^{*} XXX: Choose Pin Plating: Gold Plated (001), Silver Plated (002) or Tin Plated (003)

Male Connects Male Contacts 2 Points Lock I 3 Points Lock I	Bayonet &	Overmolded with Cable	Overmolded with Cable	Field Installable
Current Rating (Code)	Contacts	Male Connector (M) Male Contacts (M)	Female Connector (F) Female Contacts (F)	Female Connector (F) Female Contacts (F)
20A (PWC)	03	PWC-03AMMM-LL7AXX* PWC-03AMMM-LL7BXX* PWC-03AMMM-LL7DXX* PWC-03AMMM-LL7EXX* PWC-03BMMM-LL7DXX* PWC-03BMMM-LL7EXX* PWC-03AMMM-TL7AXX* PWC-03AMMM-TL7BXX*	PWC-03AFFM-LL7AXX* PWC-03AFFM-LL7BXX* PWC-03AFFM-LL7DXX* PWC-03AFFM-LL7EXX* PWC-03BFFM-LL7EXX* PWC-03BFFM-LL7EXX* PWC-03AFFM-TL7AXX* PWC-03AFFM-TL7BXX*	PWC-03BFFA-LL7 <u>XXX</u> ** PWC-03BFFA-TL7001
20A+2A (PWCU)	(3+1)	PWCU-04AMMM-LL7A <u>XX</u> * PWCU-04AMMM-LL7B <u>XX</u> * PWCU-04AMMM-TL7A <u>XX</u> * PWCU-04AMMM-TL7B <u>XX</u> *	PWCU-04AFFM-LL7A <u>XX</u> * PWCU-04AFFM-LL7B <u>XX</u> * PWCU-04AFFM-TL7A <u>XX</u> * PWCU-04AFFM-TL7B <u>XX</u> *	PWCU-04BFFA-LL7 <u>XXX</u> ** PWCU-04BFFA-TL7001

^{*} XX: Choose the cable length from 01~99m

• Female Connector (Housing) Overmolded with Cable Overmolded with Cable Field Installable Female Contacts • 2 Points Lock Bayonet **Current Rating** Female Connector (F) Male Connector (M) Contacts (Code) Female Contacts (F) Male Contacts (M) PWC-03AFFM-LL7AXX* PWC-03AMMM-LL7AXX* PWC-03AFFM-LL7BXX* PWC-03AMMM-LL7BXX* 20A (PWC) 03 PWC-03AFFM-LL7DXX* PWC-03AMMM-LL7DXX* PWC-03AFFM-LL7EXX* PWC-03AMMM-LL7EXX* PWCU-04AFFM-LL7AXX* PWCU-04AMMM-LL7AXX* 20A+2A (PWCU) (3+1)PWCU-04AFFM-LL7BXX* PWCU-04AMMM-LL7BXX*

^{**} XXX: Select UL (002) or Non-UL (001)

 $^{^{\}star}$ XX: Choose the cable length from 01~99m

Female Connector (Housing) Female Contacts 3 Points Lock Bayonet		Field Installable ALTW	Overmolded with Cable	Field Installable
Current Rating (Code)	Contacts	Female Connector (F) Female Contacts (F)	Male Connector (M) Male Contacts (M)	Male Connector (M) Male Contacts (M)
20A+2A (PWCU)	(6+6)	PWCU-12BFFA-TL7001	-	PWCU-12BMMA-TL7001

☑ In-Line

Male Connector (Housing) Male Contacts 3 Points Lock Bayonet Unlock Tool Needed (Part Number: ANB00010649)		Field Installable	Overmolded with Cable	Field Installable
Current Rating (Code)	Contacts	Male Connector (M) Male Contacts (M)	Female Connector (F) Female Contacts (F)	Female Connector (F) ** Female Contacts (F)
25A (PWH)	05	PWH-05BMMC-LL8 <u>XXX</u> *	-	PWH-05BFFC-LL8 <u>XXX</u> *
30A (PWJ)	03	PWJ-03BMMB-LL8 <u>XXX</u> *	-	PWJ-03BFFB-LL8 <u>XXX</u> *

^{*} XXX: Choose the cable OD range 13~16mm (001) or OD 09~12mm (002)

^{**} The unlock tool is packed with the female conncetor to sell.

∨ In-Line

N In-Line

20A+2A (PWCU)

• Male Connector (Housing) • Female Contacts • 3 Points Lock Bayonet • Unlock Tool Needed (Part Number: ANB00010649)		Field Installable	Overmolded with Cable	Field Installable
Current Rating (Code)	Contacts	Male Connector (M) Female Contacts (F)	Female Connector (F) Male Contacts (M)	Female Connector (F) ** Male Contacts (M)
25A (PWH)	05	PWH-05BMFC-LL8 <u>XXX</u> *	-	PWH-05BFMC-LL8 <u>XXX</u> *
30A (PWJ)	03	PWJ-03BMFB-LL8 <u>XXX</u> *	-	PWJ-03BFMB-LL8 <u>XXX</u> *

^{*} \underline{XXX} : Choose the cable OD range 13 ~ 16mm (001) or OD 09 ~ 12mm (002)

Male Connector (Housing) Overmolded with Cable Overmolded with Cable Field Installable Male Contacts • 2 Points Lock Bayonet & 3 Points Lock Bayonet **Current Rating** Female Connector (F) Female Connector (F) Male Connector (M) Contacts (Code) Female Contacts (F) Male Contacts (M) Male Contacts (M) PWC-03AMFM-LL7AXX* PWC-03AFMM-LL7AXX* PWC-03AMFM-LL7BXX* PWC-03AFMM-LL7BXX* PWC-03AMFM-LL7DXX* PWC-03AFMM-LL7DXX* PWC-03AMFM-LL7EXX* PWC-03AFMM-LL7EXX* 20A (PWC) 03 PWC-03BFMA-LL7XXX** PWC-03BFMM-LL7DXX* PWC-03BMFM-LL7DXX* PWC-03BFMM-LL7EXX* PWC-03BMFM-LL7EXX* PWC-03AFMM-TL7AXX* PWC-03AMFM-TL7AXX*

PWC-03AFMM-TL7BXX*

PWCU-04AFMM-LL7AXX*

PWCU-04AFMM-LL7BXX*

PWC-03AMFM-TL7BXX*

PWCU-04AMFM-LL7AXX*

PWCU-04AMFM-LL7BXX*

(3+1)

 $[\]ensuremath{^{**}}$ The unlock tool is packed with the female conncetor to sell.

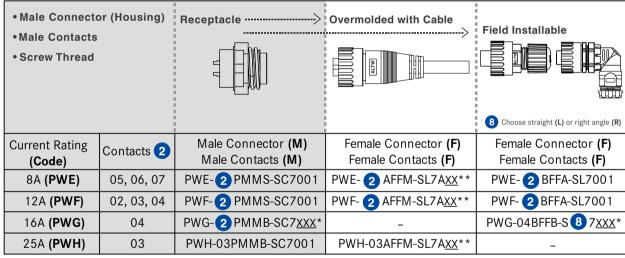
^{*} XX: Choose the cable length from 01~99m

^{**} XXX: Select UL (002) or Non-UL (001)

• Female Connector (Housing) • Female Contacts • Screw Thread		Receptacle	Overmolded with Cable	Field Installable 3 Choose straight (L) or right angle (R)
Current Rating (Code)	Contacts 2	Female Connector (F) Female Contacts (F)	Male Connector (M) Male Contacts (M)	Male Connector (M) Male Contacts (M)
8A (PWE)	05, 06, 07	PWE- 2 PFFS-SC7001	PWE- 2 AMMM-SL7A <u>XX</u> **	PWE-2BMMA-SL7001
12A (PWF)	02, 03, 04	PWF- 2 PFFS-SC7001	PWF- 2 AMMM-SL7AXX**	PWF-2BMMA-SL7001
16A (PWG)	04	PWG-04PFFB-SC7 <u>XXX</u> *	-	PWG-04BMMB-S 8 7 <u>XXX</u> *

^{*} XXX: Choose Pin Plating: Gold Plated (001), Silver Plated (002) or Tin Plated (003)

□ Receptacle and Mating Pair



^{*} XXX: Choose Pin Plating: Gold Plated (001), Silver Plated (002) or Tin Plated (003)

^{*} XX: Choose the cable length from 01~99m

^{*} XX: Choose the cable length from 01~99m

Male Connector (Housing) Male Contacts 2 Points Lock Bayonet		Receptacle	Overmolded with Cable	Field Installable
Current Rating (Code)	Contacts	Male Connector (M) Male Contacts (M)	Female Connector (F) Female Contacts (F)	Female Connector (F) Female Contacts (F)
20A (PWC)	03	(UL) PWC-03PMMS-LC7001 (Non UL) PWC-03RMMS-LC7001 (UL) PWC-03RMMS-LC7002	PWC-03AFFM-LL7A <u>XX</u> * PWC-03AFFM-LL7B <u>XX</u> * PWC-03AFFM-LL7D <u>XX</u> * PWC-03AFFM-LL7E <u>XX</u> * PWC-03BFFM-LL7E <u>XX</u> *	PWC-03BFFA-LL7 <u>XXX</u> **
20A+2A (PWCU)	(3+1)	(Non UL) PWCU-04RMMS-LC7001 (UL) PWCU-04RMMS-LC7002	PWCU-04AFFM-LL7A <u>XX</u> * PWCU-04AFFM-LL7B <u>XX</u> *	-

 $^{^{\}star}$ XX: Choose the cable length from 01~99m

$\,\,\,\,\,\,\,\,$ Receptacle and Mating Pair

Male Connector (Housing) Male Contacts 3 Points Lock Bayonet		Receptacle	** Cable length from 1~99m for	Field Installable
			your connector	***Selecting UL(002) or Non-UL (001)
Current Rating (Code)	Contacts	Male Connector (M) Male Contacts (M)	Female Connector (F) Female Contacts (F)	Female Connector (F) Female Contacts (F)
20A (PWC)	03	PWC-03RMMS-TC7001	PWC-03AFFM-TL7A <u>XX</u> * PWC-03AFFM-TL7B <u>XX</u> *	-
30A (PWL)	03	PWL-03PMMB-TS7001	-	PWL-03BFFA-TL7 <u>XXX</u> **

^{*} $\underline{XX}\!\!:$ Choose the cable length from 01~99m

^{**} XXX: Select UL (002) or Non-UL (001)

^{**} XXX: Select UL (002) or Non-UL (001)

Male Connector (Housing) Male Contacts 3 Points Lock Bayonet PWH For Inverter Application Unlock Tool Needed (Part Number: ANB00010649)		Receptacle	Overmolded with Cable	Field Installable UL 6703A Certification (E-Number 346280)
Current Rating (Code)	Contacts	Male Connector (M) Male Contacts (M)	Female Connector (F) Female Contacts (F)	Female Connector (F) * Female Contacts (F)
25A (PWH)	05	PWH-05PMMC-LC8001	-	PWH-05BFFC-LL8XXX**
30A (PWJ)	03	PWJ-03PMMB-LC8001	-	PWJ-03BFFB-LL8 <u>XXX</u> **

^{*} The unlock tool is packed with the female conncetor to sell.

□ Receptacle and Mating Pair

Male Connector (Housing) Female Contacts 2 Points Lock Bayonet & 3 Points Lock Bayonet		Receptacle	Overmolded with Cable	Field Installable
Current Rating (Code)	Contacts	Male Connector (M) Female Contacts (F)	Female Connector (M) Male Contacts (F)	Female Connector (M) Male Contacts (F)
20A (PWC)	03	PWC-03PMFS-LC7001 PWC-03RMFS-LC7 <u>XXX</u> * PWC-03RMFS-TC7001	PWC-03AFMM-LL7AXX** PWC-03AFMM-LL7BXX** PWC-03AFMM-LL7DXX** PWC-03AFMM-LL7EXX** PWC-03AFMM-TL7AXX** PWC-03AFMM-TL7BXX**	PWC-03BFMA-LL7 <u>XXX</u> * PWC-03BFMA-TL7001
20A+2A (PWCU)	(3+1)	PWCU-04RMFS-LC7 <u>XXX</u> *	PWCU-04AFMM-LL7A <u>XX</u> ** PWCU-04AFMM-LL7B <u>XX</u> **	PWCU-04BFMA-LL7002

^{*} XXX: Select UL (002) or Non-UL (001)

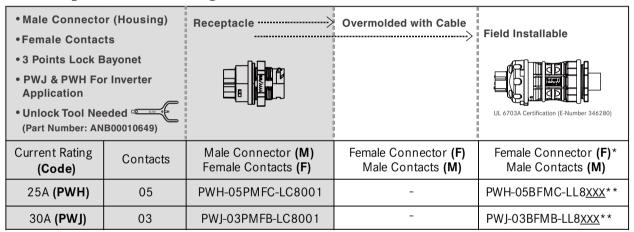
^{**} XXX: Select the cable OD range 13~16mm (001) or OD 09~12mm (002)

^{*} \underline{XX} : Choose the cable length from 01~99m

Male Connector (Housing) Female Contacts 3 Points Lock Bayonet		Receptacle	Overmolded with Cable	Field Installable Non-UL (001) UL(002)
Current Rating (Code)	Contacts	Male Connector (M) Female Contacts (F)	Female Connector (F) Male Contacts (M)	Female Connector (F) Male Contacts (M)
30A (PWL)	03	PWL-03PMFB-TS7001	-	PWL-03BFMA-TL7 <u>XXX</u> *

^{*} XXX: Select UL (002) or Non-UL (001)

□ Receptacle and Mating Pair

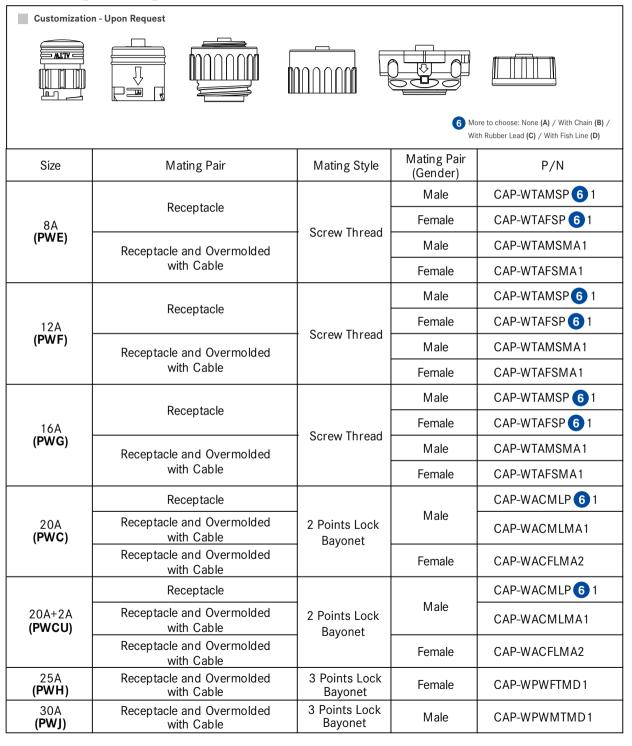


 $^{^{\}star}$ The unlock tool is packed with the female conncetor to sell.

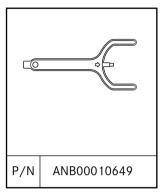
^{**} XXX: Select the cable OD range 13~16mm (001) or OD 09~12mm (002)

Accessories

→ Waterproof Cap



□ Unlock Tool



Amphenol LTW Technology Co., Ltd.

5F-3, No.51, Sec.4, Zhongyang Rd., Tucheng Dist., New Taipei City 236, Taiwan
Telephone: +886-2-77416888 Fax: +886-2-77416999

www.amphenolltw.com

Kunshan Factory

No. 62, DaTong Road, Development Zone, Kunshan City, JiangSu Province, 215333 China

Telephone: +86-512-5761-0501

Fax:: +86-512-5761-0515

For further information, please contact:

Sales & Marketing Department | Email : sales@ltw-tech.com